
perma NOVA - Quick Start Guide

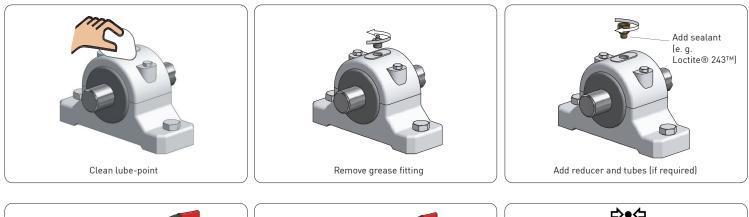
1. Predefine installation / Select lubricant, discharge period + connecting parts







2. Prepare lube-poir



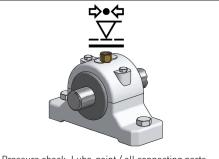




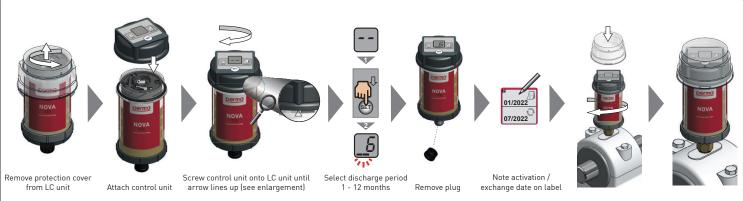
3. Activation / Installation of lubrication system



For remote mounting: Prefill lube-point and any grease lines / connections (use the same grease that is contained in the lubrication system)



Pressure check: Lube-point / all connecting parts (refer to perma NOVA installation guide for details)



оегта